

YSL20M CC SERIES



Input: 100-240VAC 50/60Hz;200-240VAC 50Hz **Output Current: depend on requirement**

Rated Power: 20W max

Features

- Universal Input: 100-240V AC 50/60Hz; 200-240VAC 50Hz
- RoHS Compliance
- EMI Standard EN55015:2019+A11
- Safety Standard: EN61347-1:2015, EN61347-2-13:2014+A1:2017, UL8750
- Inrush current<65A AC230V/50Hz
- High efficiency & low power consumption
- Short Circuit, Over Current and Over **Voltage Protection**
- Over temperature protection
- 100% full load burn-in test







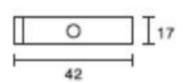




Application

LED lights bring LED indoor lighting LED decorative lighting LED building lighting

Dimensions and Installation







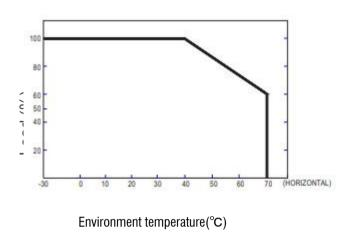
YSL20M CC SERIES

MODEL DETAIL SPEC. (allow for customize)		YSL20M-500	YSL20M-700	YSL20M-1050	YSL20M-1400	
INPUT	Input Voltage:	100-240VAC/200-240VAC				
	Input Frequency:	50/60Hz				
	Inrush Current:	65A/230VAC at full load				
	AC Current:	0.23A/115VAC 0.11A/230VAC				
	Leakage Current:	< 0.25mA/240VAC				
	Efficiency:	88%				
OUTPUT	Rated Current:	500mA	700mA	1050mA	1400mA	
	Voltage Range:	30-40V	17-28.5V	12-19V	10-14.2V	
	Rated Power:	20W				
	Current Tolerance:	±5.0%				
	Ripple and Noise:	<5%	<5%	<5%	<5%	
	Line Regulation:	±3%				
	Load Regulation:	±5%				
	Setup, Rise, Hold Up time:	1s, 10ms/60ms 230VAC 1000ms, 1ms/25ms 115VAC at full load				
ENVIRONMENTAL	Operating Temperature:	-20 ~ +50 (Refer to "Derating Curve")				
	Storage Temp:	-40°C ~ 85°C				
	Storage Humidity:	20 ~ 95% RH				
	Working Humidity:	20 ~ 95% RH non-condensing				
PROTECTION	Over Load:	Above 105%-130% rated output power				
		Protection type: Hiccup mode, recovers automatically after fault condition is removed				
	Over Voltage:	Above 105%-130% rated output voltage				
		Protection type: Shut down o/p voltage, re-power on to recover				
	Over Temperature:	Shut down o/p voltage, re-power on to recover				
SAFETY & EMC	Safety Regulations:	EN61347-2-13:2014+A1:2017,EN61347-1:2015;EN62493:2015				
	Withstand Voltage:	I/P-0/P:3.75KVAC				
	Harmonic	EN61000-3-2 Class C EN61000-3-3				
	EMI:	Compliance to EN5	Compliance to EN55015			
	EMS:	compliance to 61547:2009				
OTHER	MTBF:	200,000 Hours Minimum at Full Load at 25°C Ambient				
	Size:	130*42*17mm				
	Weight:	150g / pcs				
	Packaging:	100PCS/CTN	100PCS/CTN			

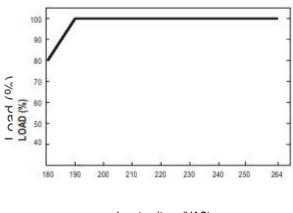


YSL20M CC SERIES

Deduction curve and temperature



Minus output and input voltage curves



Input voltage(VAC)

Functional Diagram

